

QUARTERLY REPORT

SEPTEMBER 2017 (UNAUDITED)

Quarterly Report for Funds Under Management of MCB-Arif Habib Savings and Investments Limited

CONTENTS

Fund's Information	34
Report of the Directors of the Management Company	35
Condensed Interim Statement of Assets and Liabilities	40
Condensed Interim Income Statement (Un-audited)	41
Condensed Interim Statement of Comprehensive Income (Un-audited)	42
Condensed Interim Statement of Movement in Unit Holder's Funds (Un-audited)	43
Condensed Interim Cash Flow Statement (Un-audited)	44
Notes to and forming part of the Condensed Interim Financial Statements (Unaudited)	45

FUND'S INFORMATION

Board of Directors	Mian Muhammad Mansha Mr. Nasim Beg Mr. Muhammad Saqib Saleem Dr. Syed Salman Ali Shah Mr. Haroun Rashid Mr. Ahmed Jahangir Mr. Samad A. Habib	Chairman Vice Chairman Chief Executive Officer Director Director Director Director
	Mr. Mirza Qamar Beg	Director
Audit Committee	Mr. Haroun Rashid Mr. Ahmed Jahangir Mr. Mirza Qamar Beg Mr. Nasim Beg	Chairman Member Member Member
Human Resource & Remuneration Committee	Dr. Syed Salman Ali Shah Mr. Nasim Beg Mr. Haroun Rashid Mr. Ahmed Jahangir Mr. Muhammad Saqib Saleem	Chairman Member Member Member Member
Chief Executive Officer	Mr. Muhammad Saqib Saleem	
Chief Financial Officer & Company Secretary	Mr. Abdul Basit	
Trustee	Central Depositary Company of CDC House, 99-B, Block 'B'S.M.(Main Shahra-e-Faisal Karachi Tel: (92-21) 111-111-500 Fax: (92-21) 34326053 Web: www.cdcpakistan.com	f Pakistan Ltd. C.H.S
Bankers	MCB Bank Limited Allied Bank Limited Habib Metropolitan Bank Limited Bank Al-Habib Limited Bank Al-Falah Limited Faysal Bank Limited Zarai Taraqiati Bank Limited JS Bank Limited NRSP Micro Finance Bank Llimited Mobilink Micro Finance Bank Limited Khushali Micro Finance Bank Limited Khushali Micro Finance Bank Limited NIB Bank Limited United Bank Limited Habib Bank Limited Finca Micro Finance Bank Limited	ited hited ted
Auditors	A.F Ferguson & Co. Chartered Accountants (A Member Firm of PWC Network State Life Building 1-C I.I. Chundrigar Rood, Karachi.	K
Legal Advisor	Bawaney & Partners 3rd & 4th Floor, 68 C, Lane 13, B Phase VI, D.H.A.,Karachi	ukhari Commercial Area
Transfer Agent	MCB-Arif Habib Savings & Inve 24th Floor, Centre Point, Off Shaheed-e-Millat Expressway Near K.P.T. Interchange, Karachi-74900	
Rating	Asset Manager: "AM2++"(PACRA Entity Ratings: "AA-" Long Term "A1+" Short Tern	(PACRA)

REPORT OF THE DIRECTORS OF THE MANAGEMENT COMPANY FOR THE QUARTER ENDED SEPTEMBER 30, 2017

Dear Investor,

On behalf of the Board of Directors, I am pleased to present **Pakistan Income Fund's** accounts review for the year ended September 30th, 2017.

ECONOMY AND MONEY MARKET OVERVIEW

The economic scorecard in first quarter of FY18 posted a mixed picture relative to several economic indicators. The LSM grew at an astounding pace of 13% YoY, boosted by growth in Steel, Auto and Food & Beverages sector. Add to this the agricultural sector growth (being reflected in cotton crop, sugar crop and wheat crop bumper numbers coming in), we are well on our way to meet the 6% target GDP growth for FY18.

CPI for the first quarter averaged at a moderate level of 3.4% YoY, supported by lower oil prices, stable food prices and a higher base effect. Going forward we expect inflation to remain under control, averaging below 4.5% for FY18, as stable commodity prices along with a contained currency to rein in inflation. As a result of the stable indicators, the monetary policy committee maintained a status quo in its first meeting held for the current fiscal year.

Indicators that have started to sound a warning alarm include the widening fiscal deficit and current account deficit (CA). On the back of rising overall imports bill, the CA deficit for 2MFY18 has doubled from USD 1.3bn in SPLY to USD 2.6bn. As a result of the financing gap, the foreign exchange reserves of the country fell by USD 1.3 billion during the 1QFY18.

Fiscal account which was one source of comfort turned out to be a red herring. Fiscal deficit for FY17 was recorded at ~ PKR 1.8 tn and provinces recorded an unexpected deficit on account of election preparation spending. Keeping this in view we remain skeptical on the government's ability to meet the target of 4.1% of GDP.

PIB yields during the quarter inched up by ~45 bps for 3 year, and 56 bps for 5 year bonds. Political uncertainty along with deterioration in the external account kept the market participants at bay from long tenor bonds. Furthermore, the bearish sentiment was also backed by SBP in its MPS, which highlighted its concerns on external account as trade deficit widened.

FUND PERFORMANCE

During the period under review, the fund generated an annualized return of 4.66% as against its benchmark return of 6.00%.

At period-end, the fund was 4.1% invested in Treasury Bills, 17% in TFCs, 14.5% in TDRs and 41.9% in Cash. Weighted average maturity of the fund remained same at 1 year at period end as per our outlook on the monetary cycle.

The Net Assets of the Fund as at September 30, 2017 stood at Rs. 1,550 million as compared to Rs. 1,722 million as at June 30, 2017 registering a decrease of 10%.

The Net Asset Value (NAV) per unit as at September 30, 2017 was Rs.54.3939 as compared to opening NAV of Rs.53.7626 per unit as at June 30, 2017 registering an increase of Rs. 0.6313 per unit.

FUTURE OUTLOOK

While the government has been able to stabilize the economy, its ambitious plan to revive the growth can come in doldrums if it is not able to contain the twin deficits. We project a current account deficit of USD 17 billion for the FY18, and as such the ability of government to manage inflows will be highly tested. Nevertheless, our in-house projections estimate a financing gap of USD 6 billion which will gobble up the existing foreign exchange reserves. On the whole, cracks have started appearing in the economic façade which warrant immediate policy measure by the government of Pakistan if the economic progress is expected to be kept on track.

Going forward, we expect market to remain volatile in the short run, as political uncertainty along with twin deficits continue to haunt the basic macroeconomic fundamentals. We believe certain policy adjustments are necessary to maintain the direction of economic growth. Nevertheless, market valuations remain at a very attractive level, and they will sooner or later come into play. The risk premiums (difference between earnings yield and 10-year interest rates) are at historically high level, suggesting market to remain very cheap. Furthermore, KSE-100 trades at a forward P/E of 7.9x, at a steep discount of 35% from its emerging market peer group. Enduring themes that should play out over the medium-term regardless of the political situation include (i) PKR depreciation and higher interest rates (ii) CPEC and continued GoP support for the textiles sector that would encourage exports. We advice local investors to carefully watch the economic trends and build exposure on any weakness.

On the fixed income front, market is expected to remain cautious on back of a precarious external account position along with an uptick in inflation trajectory. Visibility on economic front, in particular to balance of payments, would guide further participation towards fixed income markets.

REPORT OF THE DIRECTORS OF THE MANAGEMENT COMPANY FOR THE QUARTER ENDED SEPTEMBER 30, 2017

ACKNOWLEDGMENT

The Board is thankful to the Fund's valued investors, the Securities and Exchange Commission of Pakistan and the Trustees of the Fund for their continued cooperation and support. The Directors also appreciate the efforts put in by the management team.

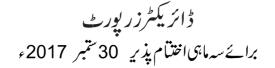
On behalf of Directors,

M. Jari Jak

Muhammad Saqib Saleem Chief Executive Officer October 20, 2017

AS 9

Samad A. Habib Director



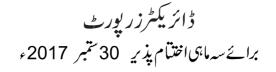
عزیز سرما بیکار بورڈ آف ڈائر یکٹرز کی کی طرف سے پاکستان انکم فنڈ 30 ستمبر 2017ء کوختم ہونے والی سہ ماہی کے اکاؤنٹس کا جائزہ پیشِ خدمت ہے۔

معيشت اوربازارِزركامچموعي جائزه

انڈیکٹرز جنہوں نے انتبابی گھنٹی بجانی نثر وع کردی ان میں شامل ہیں وسیع ہوتے ہوئے سیکل اور کرنٹ خسارہ جات شامل ہیں(CA). بنیا دی طور پر بڑھتے ہوئے امپورٹ بل کی وجہ سے اِس سال کے پہلے دوماہ میں ہی ڈیفیسٹ 1.3 بلین ڈالر سے دوگنا ہو کر 2.6 بلین ڈالر ہو گیا۔ اِس مالیاتی خلاکے نتیج میں1QFY18 کے دوران ملک کے غیر ملکی زیرمبادلہ کے ذخائر میں 1.3 بلین ڈالر کی کمی ہوئی۔

مِسكل اكاوسَّٹ جو کہ پرسکون طور پرچل رہاتھا خطرے میں نظرآیا۔FY17 میں مِسكل ڈفیسٹ 1.8 ٹریلین روپے پرریکارڈ کیا گیااور صوبائی سطح پرآنے والےالیکشن کی وجہ سے غیر متوقع خسارہ ریکارڈ کیا گیا۔اس صورتحال کوسا منے رکھتے ہوئے ہم حکومت کا%4.1 معاشی ترقی کاہدف پورا کرنے کی صلاحیت پر غیریقینی کا شکار ہیں۔

PIB کامنافع اس سه ماہی کی دوران نہایت ہی ست رفتاری سے تین سالہ بانڈ ز کیلئے bps 45 اور پانچ سالہ بانڈ ز کیلئے 56bps بڑھا۔ سیاسی عدم استحکام اور بیرونی اکا وُنٹ کی نازک صورتحال نے مارکیٹ کے نثر اکت داروں کوطویل المیعاد بانڈ ز سے دور رکھا۔ مزید براں SBP کے MPS میں رویے نے Bearish Sentiment کوسہارادیا جس نے اپنے تحفظات کا اظہار بیرونی اکا وُنٹ پر کیا کیونکہ مالیاتی خسارہ دسعت اختیار کر گیا تھا۔



فنڈ کی کارکردگی

زیرِ جائزهمدّت کےدوران فندگاایک سال پر محیط منافع مقرره معیار %6.00 کے مقابلے میں %4.66 تقا۔اختدام مدّت پر فند کی سرماییکاری 17 فیصد TFCs میں، 41.9 فیصد نفذ میں، 14.5 فیصد TDRs میں اور %4.1 ٹی بلز میں تھی۔فندٹ کی سرماییکار weighted اوسط میچور ٹی اختدام مدّت پر مالی مرحلے کے مطابق بدستورو ہی رہی جو پہلے تھی۔

30 ستمبر 2017ء كوفنڈ كے net اثاثہ جات كى ماليت 1,550 ملكين روپي تھى، جو 30 جون 2017ء پر 1,722 ملكين روپ ماليت كے مقابلے ميں 10% كم ہے۔

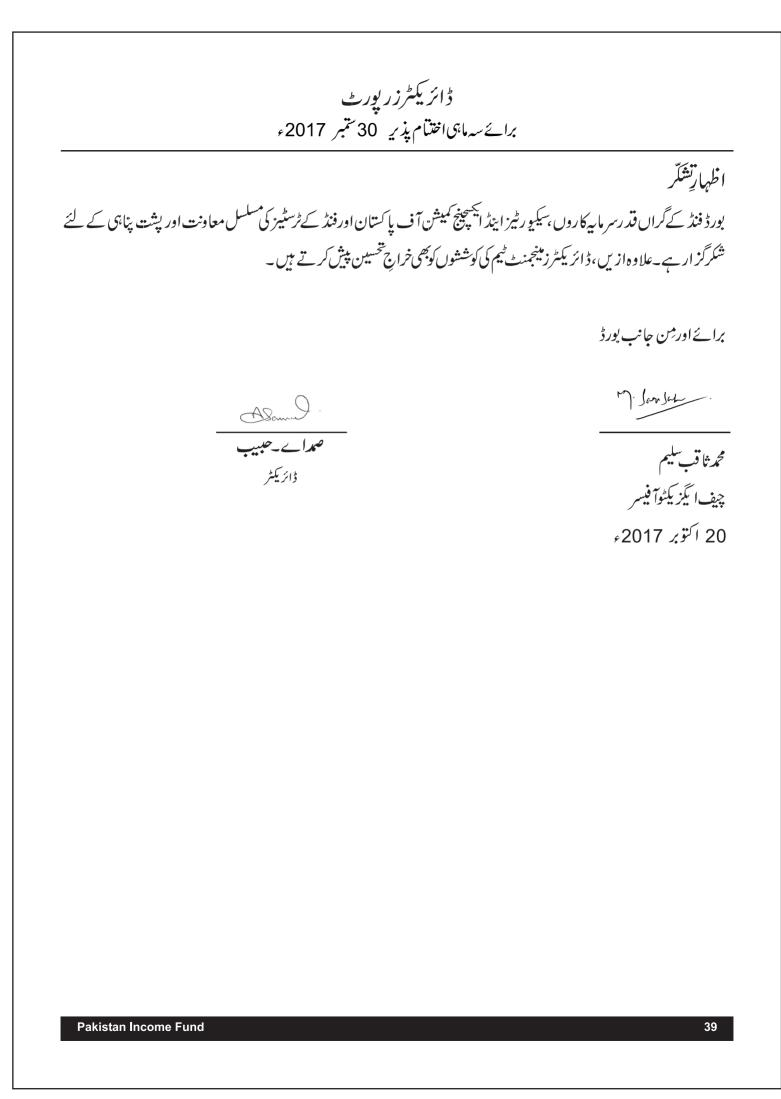
30 ستمبر 2017ء کو net اثاثہ جاتی قدر(NAV) فی یونٹ 54.3939 روپے تھی، جو 30 جون 2017ء پر 53.7626 روپے فی یونٹ قدر کے مقابلے میں 0.6313 روپے فی یونٹ زیادہ ہے۔

مستقبل كامنظر

گوکہ حکومت اب تک معیشت کو شخکم رکھنے میں خاصی کا میاب رہی ہے۔تاہم خد شات ہیں کہ جڑواں خساروں کو سنجالنا ایک چیلنے ثابت ہو سکتا ہے۔ہمارے انداز وں کے مطابق کرنٹ اکا ؤنٹ خسارہ FY18 میں 17 بلین ڈالر کے قریب ہوگا، جوجمع شدہ زیر مبادلہ کو تیڑی کے ساتھ کم کرنے کی صلاحت رکھتا ہے۔ اگر سارے حالات کو دیکھا جائے تو معاشی افق پر داضع اور تسلسل کے ساتھ پالیسیوں پر کام کرنے کی فوری ضرورت ہے تا کہ ہما پنی معاشی ترقی کی راہ پر گامزن رہ سکیں۔

مزید بران ، رتجان کے مطابق ابھی پچھڑ صے تک مارکیٹ غیر متحکم رہ کتی ہے کیونکہ سیاسی عدم استحکام بشمول جڑواں خساروں کے بنیا دی مالیاتی بنیا دوں پراثر انداز ہوتا رہے گا۔ ہمارا لیقین ہے کہ معاشی ترقی کی سمت کو برقر اررکھنے کیلئے پچھ پالیسی تر ایم ضروری ہیں۔ اس کے باوجود اسٹاک مارکیٹ کے اعداد و شار پُرُشش سطح پر ہیں اور جلد یا بدیر شئیر ز کی قیمتوں میں بہتری آسکتی ہے۔ خدشات کے پریمیئم (دن سالہ شرح منافع اور ارزئگ کے اعداد و شار پُرُشش سطح پر ہیں اور جلد یا بدیر شئیر ز کی قیمتوں میں بہتری آسکتی ہے۔ خدشات کے پریمیئم (دن سالہ شرح منافع اور ارزئگ کے اعداد و شار پُرُشش سطح پر ہیں اور جلد یا بدیر شئیر ز کی قیمتوں میں بہتری آسکتی ہے۔ خدشات کے پریمیئم (دن کو بہت ستا رہنے کا اشارہ دے رہے ہیں۔ اس کے ساتھ ایک تا Risk Premiur تاریخ کی او پنچی طفح نظران پائیدار کوالی خد مارکیٹ پیئر گروپ سے پنیٹیں فیصد سے زائدڈ سکاؤنٹ پر تجارت کر رہا ہے۔ سیاسی صورتحال سے قطع نظران پائیدار کوالی کو میڈ کم ٹرم سے وسیع ہو کر دیکھنا چاہتے (i) پاکستانی روپے کی قیمت میں کمی اور سود کی اعلی شرح (ii) سی پیک، اور ٹیکسٹاک کے شیعہ کے لیے حکومتِ گرا وٹ کو ٹیکرز دیم کرنے کاموقع سمجھ کر ہر مالی کارے گا میں ماست کا دوں کو میڈ می میں ہو نے کے باعث مارکیٹ قلسڈ انگم مارکیٹ پیئر گروپ سے پنیٹیں فیصد سے زائد ڈ سکاؤنٹ پر تجارت کر رہا ہے۔ سیاسی صورتحال سے قطع نظران پائیدار کوال کو میڈ کم ٹرم سے استی ہو کر دیکھنا چا ہے (i) پاکستانی روپے کی قیمت میں کی اور سوری کی شائل کے شعب کے لیے حکومتِ پاکستان کا تعاون جو کہ برآ مدات کی حوصلہ افرائی کر کے گا ہو میں مالی کاروں کو معاشی رہ بھی اور ٹیکسٹاکل کے شعب کے لیے حکومتِ

توازن،فکسڈ انکم مارکیٹوں کی سمت تعین کرنے میں اہم کر دارا دا کرےگا۔



CONDENSED INTERIM STATEMENT OF ASSETS AND LIABILITIES AS AT SEPTEMBER 30, 2017

	Note	30 September 2017 (Unaudited) (Rupees in	30 June 2017 (Audited) n '000)
ASSETS	4	000 400	4 404 740
Balances with banks	4 5	666,188	1,194,719
Investments	5	594,388	488,911
Receivable against margin trading system		222,131	17,519
Receivable against sale of investment		78,628 9,357	-
Receivable from National Clearing Company of Pakistan Limited			18,354
Dividend and profit receivable		8,758	12,268
Advances, deposits and prepayments		9,608	9,653
Total Assets		1,589,058	1,741,424
LIABILITIES			
Payable to the Management Company	6	2,461	2,471
Payable to Central Depository of Pakistan Limited - Trustee	0	2,401	2,471
Payable to Securities and Exchange Commission of Pakistan		312	919
Fair value of derivative Liability		255	919
Payable against redemption of units		47	313
Payable against recemption of units Payable against purchase of investment		22,163	515
Accrued expenses and other liabilities	7	14,091	15,551
Total liabilities	/	39,532	
Total habilities		39,532	19,463
NET ASSETS		1,549,526	1,721,961
UNIT HOLDERS' FUND (AS PER STATEMENT ATTACHED)		1,549,526	1,721,961
CONTINGENCIES AND COMMITMENTS	8		
		(Number o	f units)
NUMBER OF UNITS IN ISSUE		28,487,133	32,028,956
		(Rupe	es)
NET ASSET VALUE PER UNIT (FACE VALUE OF UNITS RS. 50 EACH)		54.3939	53.7626

The annexed notes 1 to 14 form an integral part of this condensed interim financial information.

For MCB-Arif Habib Savings and Investments Limited
(Management Company)

J. Jan Jak Μ

Chief Executive Officer

() ·

ASan

Director

Pakistan Income Fund

Chief Financial Officer

CONDENSED INTERIM INCOME STATEMENT (UN-AUDITED) FOR THE QUARTER ENDED SEPTEMBER 30, 2017

	Note	30 September 2017	30 September 2016
Income		(Rupees	In '000)
Capital (loss) / gain on sale of investments - net		(125)	(2,977)
Dividend income		689	-
Profit on Bank deposits and Term deposit receipts		18,818	3,721
Income from government securities		1,131	10,435
Income from term finance certificates		5,034	6,277
Income from spread transactions and margin trading system		3,476	16
Other Income		-	-
Provision against non-performing debt securities		29,023 474	17,472 (1,208)
		474	(1,200)
Net Element of income included in the prices of units issued less those in units redeemed		-	24
Unrealised appreciation / (diminution) on re-measurement			
of investments classified as 'at fair value through			
profit or loss' - net		81	41
Total income		29,578	16,329
Expenses			
Remuneration of the Management Company	6.1	6,242	4,015
Sindh sales tax and federal excise duty on Management Fee		812	522
Remuneration of Central Depository Company of Pakistan Limited - Trustee		568	442
Sindh Sales tax on remuneration of Trustee		74	57
Annual fee to Securities and Exchange Commission of Pakistan		312	201
Auditor's remuneration		269	164
Allocated expenses		470	303
Brokerage expenses		214	104
Settlement and bank charges		690	131
Fees and subscription		85	87
Legal and professional		53	15
Provision of Workers Welfare Fund		395	
Printing and related costs		43	43
Total operating expenses		10,227	6,084
Net income from operating activities		19,351	10,245
Net income for the period before taxation		19,351	10,245
Taxation	10	-	-
Net income for the period after taxation		19,351	10,245
Allocation of Net Income for the year:		Septembe	er 30, 2017
Income already paid on units redeemed		(64)	
Accounting income available for distribution			
-Relating to capital gains		(44)	
-Excluding capital gains		19,331	
Accounting Income available for Distribution			10 207
The annexed notes 1 to 14 form an integral part of this condensed interim financial	information.		19,287
For MCB-Arif Habib Savings a		vitad	

For MCB-Arif Habib Savings and Investments Limited (Management Company)

Jar Jah

Chief Executive Officer

Chief Financial Officer

AS. Director

Pakistan Income Fund

STATEMENT OF COMPREHENSIVE INCOME (UN-AUDITED) FOR THE QUARTER ENDED SEPTEMBER 30, 2017

	30 September 2017 (Rupees	30 September 2016 in '000)
Net income for the period after taxation	19,351	10,245
Other comprehensive income:		
Items that may be reclassified subsequently to income statement		
Unrealised (diminution) / appreciation in investments classified as 'available for sale'	(47)	1,588
Total comprehensive income for the period	19,304	11,833

The annexed notes 1 to 14 form an integral part of this condensed interim financial information.

For MCB-Arif Habib Savings and Investments Limited (Management Company)

Jarijah

AS.

Chief Executive Officer

Chief Financial Officer

Director

Pakistan Income Fund

CONDENSED INTERIM STATEMENT OF MOVEMENT IN UNIT HOLDERS' FUND (UN-AUDITED) FOR THE QUARTER ENDED SEPTEMBER 30, 2017

	30 September 2017 (Rupees	30 September 2016
	(Kupees	s iii 000)
Net assets at beginning of the period	1,721,961	1,050,298
Issue of 3,636,087 (2016: 1,345,475) units	385,659	72,454
Redemption of 7,177,911 (2016: 1,202,795) units	(577,398) (191,739)	(64,804) 7,650
Accounting income for the period	19,240	11,809
Income already paid on units redeemed	64	-
Net assets at the end of the period	1,549,526	1,069,753
Net Assets value per unit as at beginning of the period	53.7626	53.61
Net Assets value per unit as at end of the period	54.3939	54.20
Distribution during for the period:		
Undistributed income brought forward	440.050	
- Realised Gain - Unrealised Gain	116,258 4,516	-
	120,774	72,335
Accounting income available for distribution:		
-Relating to capital gains	(44)	
-Excluding capital gains	19,331 19,287	10,245
	13,207	10,240
Net element of income and capital gains		
included in the prices of units issued less those in units redeemed - transferred to Distribution Statement	-	493
Distributions during the period	-	-
Undistributed income carried forward	140,061	83,073
Undistributed income carried forward:		
- Realised Gain	139,980	83,032
- Unrealised Gain	81	41
	140,061	83,073

The annexed notes 1 to 14 form an integral part of this condensed interim financial information.

For MCB-Arif Habib Savings and Investments Limited (Management Company)

· Jari Jah

Chief Executive Officer

AS

Director

Pakistan Income Fund

Chief Financial Officer

CONDENSED INTERIM CASH FLOW STATEMENT (UN-AUDITED) FOR THE QUARTER ENDED SEPTEMBER 30, 2017

	Note	30 September 2017	30 September 2016
CASH FLOWS FROM OPERATING ACTIVITIES		(Rupee:	s in '000)
Net in come for the period before to vetice		40.054	10.045
Net income for the period before taxation		19,351	10,245
Adjustments for non-cash charges and other items: Net unrealised (appreciation) / diminution on remeasurement of investments			
classified as financial assets 'at fair value through profit or loss'		(81)	(41)
Net element of (income) included in prices of units issued less those		(0.)	(24)
Provision against non-performing debt securities		(474)	1,208
Net cash generated from operations before working capital changes		18,796	11,387
(Increase) / decrease in assets			
Investments - net		45,031	471,149
Receivable against margin trading system		(204,612)	
Receivable against sale of investment		(78,628)	
Dividend and profit receivable		3,510	11,727
Advances, deposits and prepayments		45	
Receivable from National Clearing Company of Pakistan Limited		8,997	22
(Decrease) / increase in liabilities		(225,657)	482,898
Payable to the Management Company		(10)	(81)
Payable to Central Depository Company of Pakistan Limited - Trustee		(6)	(5)
Payable to Securities and Exchange Commission of Pakistan		(607)	(708)
Payable against purchase of investment		22,163	
Fair value of derivative Liability		255	
Payable against redemption of units		(266)	
Accrued expenses and other liabilities		(1,460)	(6,441)
		20,069	(7,236)
Net cash generated from / (used in) operating activities		(186,792)	487,049
CASH FLOWS FROM FINANCING ACTIVITIES			
Receipts from issuance of units		385,659	72,454
Payments against redemption of units		(577,398)	(64,804)
Net cash generated from financing activities		(191,739)	7,650
Net increase in cash and cash equivalents		(378,531)	494,698
Cash and cash equivalents at beginning of the period		1,194,719	286,385
Cash and cash equivalents at end of the period	4.1	816,188	781,082

The annexed notes 1 to 14 form an integral part of this condensed interim financial information.

For MCB-Arif Habib Savings and Investments Limited (Management Company)

Jan Jul

Chief Executive Officer

RJ.

AS

Director

Pakistan Income Fund

Chief Financial Officer

1 LEGAL STATUS AND NATURE OF BUSINESS

Pakistan Income Fund (the Fund) was established under a Trust Deed executed between Arif Habib Investments Limited (now, MCB - Arif Habib Savings and Investments Limited) as Management Company and Central Depository Company of Pakistan Limited (CDC) as Trustee. The Trust Deed was executed on October 23, 2001 and was approved by the Securities and Exchange Commission of Pakistan (SECP) on February 28, 2002 in accordance with the Asset Management Companies Rules, 1995 (AMC Rules) repealed by the Non-Banking Finance Companies (Establishment and Regulation) Rules, 2003 (NBFC Rules).

The Management Company of the Fund has been licensed to act as an Asset Management Company under the Non Banking Finance Companies (Establishment and Regulations) Rules 2003 through a certificate of registration issued by the SECP. The registered office of the Management Company is situated at 24th Floor, Centre Point, Off. Shaheed-e Millat Expressway, Near KPT interchange, Karachi, Pakistan.

The Fund is an open-ended mutual fund and has been categorised as "Income Scheme" and offers units for public subscription on a continuous basis. The units of the Fund are transferable and can also be redeemed by surrendering them to the Fund. The units are listed on the Pakistan Stock Exchange.

The Fund primarily invests in money market and other short-term instruments which include short-term corporate debt and government securities, repurchase agreements and spread transactions. The Fund may also invest a portion of the fund in medium term assets in order to provide higher return to the unit holders.

The Pakistan Credit Rating Agency Limited (PACRA) has assigned a long-term rating of "AM2++" with a stable outlook (2016: AM2++) to the Management Company on June 23, 2017 while the Fund has been assigned a Fund stability rating of A+(f) (2016: A+(f)) on July 12, 2017.

The title to the assets of the Fund is held in the name of Central Depository Company of Pakistan Limited as Trustee of the Fund.

2 BASIS OF PREPARATION

2.1 Statement of compliance

- 2.1.1 "This condensed interim financial information has been prepared in accordance with the approved accounting standards as applicable in Pakistan for interim financial reporting. Approved accounting standards comprise of such International Financial Reporting Standards (IFRSs) issued by the International Accounting Standards Board as are notified under the Companies Act 2017, the requirements of the Trust Deed, the Non-Banking Finance Companies (Establishment and Regulations) Rules, 2003 (the NBFC Rules), the Non-Banking Finance and Notified Entities Regulations, 2008 (the NBFC Regulations) and the directives issued by the Securities and Exchange Commission of Pakistan (SECP). Wherever the requirements of the Trust Deed, the NBFC Rules, the NBFC Regulations, Companies Act 2017 or the directives issued by the SECP differ with the requirements of IFRSs, the requirements of the Trust Deed, the NBFC Rules, the NBFC Regulations, Companies Act 2017 or the directives issued by the SECP prevail"
- 2.1.2 The Companies Act, 2017 was enacted on 30th May 2017 and is applicable with immediate effect. However, owing to the practical difficulty being faced by the companies in the preparation of the Financial Statements Circular No. 17/ 2017 dated October 06, 2017 issued by Institute of Chartered Accountants of Pakistan to be read with circular no. 23 of 2017 dated October 04, 2017 issued by Securities and Exchange Commission of Pakistan (SECP) have notified that the companies whose interim period ends on or before 31 December 2017, shall prepare their financial statements in accordance with the provisions of the repealed Companies Ordinance, 1984
- **2.1.3** These condensed interim financial statements do not include all the information and disclosures required in the annual financial statements and should be read in conjunction with the financial statements of the Fund for the year ended June 30, 2017.
- 2.1.4 The comparatives in the condensed interim statement of assets and liabilities presented in the condensed interim financial information as at 30 September 2017 have been extracted from the audited financial statements of the Fund for the year ended 30 June 2017, where as the comparative in condensed interim income statement, condensed interim statement of movement in unit holders' fund and condensed interim cash flow statement are extracted from unaudited condensed interim financial information for the period ended 30 September 2016.
- 2.1.5 These condensed interim financial statements are unaudited and are presented in Pak rupees, which is the functional and presentation currency of the Fund. Figures have been rounded off to the nearest thousand rupees unless otherwise specified.

3 SUMMARY OF SIGNIFICANT ACCOUNTING POLICIES

- 3.1 The accounting policies adopted and the methods of computation of balances in the preparation of this condensed interim financial information are the same as those applied in the preparation of the annual financial statements of the Fund for the year ended June 30, 2017 except for change in accounting policy as stated
- 3.2 The Securities and Exchange Commission of Pakistan through its SRO 756(I)/2017 dated August 3, 2017 has made certain amendments in the Non-Banking Finance Companies and Notified Entities Regulations, 2008 (the NBFC Regulations, 2008). The notification includes a definition and explanation relating to "element of income" and excludes the element of income from the expression "accounting income" as described in Regulation 63 (Amount distributable to unit holders) of the NBFC Regulations, 2008. As per the notification, Element of Income represents the difference between net assets value per unit on the issuance or redemption date, as the case may be, of units and the net assets value per unit at the beginning of the relevant accounting period. Further, the revised regulations also specify that element of income is a transaction of capital nature and the receipt and payment of element of income contributed on issue of units lying in unit holders fund will be refunded on units in the same proportion as dividend bears to accounting income available for distribution. Furthermore, the revised regulations also require certain additional disclosures with respect to 'Income Statement' and 'Statement of Movement in Unit Holders' Fund', whereas disclosure with respect to 'Distribution Statement' has been deleted in the revised regulations.

Previously, an equalisation account called the 'element of income / (loss) and capital gains / (losses) included in prices of units issued less those in units redeemed' was created, in order to prevent the dilution of per unit income and distribution of income already paid out on redemption. The element of income / (loss) and capital gains / (losses) included in prices of units issued less those in units redeemed to the extent it was represented by distributable income earned during the year was recognised in the income statement and the element of income / (loss) and capital gains / (losses) included in prices of units issued less those in units redeemed to the extent it was represented by distributable income earned during the year was recognised in the income statement and the element of income / (loss) and capital gains / (losses) included in prices of units issued less those in units redeemed represented by distributable income carried forward from prior period was included in the distribution statement.

As required by IAS 8 - Accounting Policies, Changes in Accounting Estimates and Errors, a change in accounting policy requires retrospective application as if that policy had always been applied. However, the management has applied the above changes in accounting policy prospectively from July 01, 2017 as per clarification issued by the Mutual Funds Association of Pakistan and, accordingly, corresponding figures have not been restated.

3.3 FINANCIAL RISK MANAGEMENT

3.3.1 The Fund's financial risk management objectives and policies are consistent with that disclosed in the financial statements as at and for the year ended June 30, 2017.

4	BALANCE WITH BANKS	Note	30 September 2017 (Unaudited) (Rupees i	30 June 2017 (Audited) n '000)
	Current accounts	4.2	2,360	28,330
	Saving accounts	4.3	663,828	1,166,389
			666,188	1,194,719
			30 September 2017	30 June 2017
4.1	CASH AND CASH EQUIVALENTS		(Unaudited)	(Audited)
			(Rupees i	n '000)
	Term Deposit Receipts - having original maturity of 3 months or less		150,000	-
	Balances with banks		666,188	1,194,719
			816,188	1,194,719

- 4.2 These include Rs 2.36 million (June 2017: Rs 28.330 million) maintained with MCB Bank Limited, a connected person / related party.
- 4.3 These carry mark-up at rates ranging from 3.75 % to 9.5% per annum (June 2017: 3.75% to 9.6% per annum).

5 5.1	INVESTMENTS Financial assets 'at fair value through profit or loss' - net	Note	30 September 2017 (Unaudited) (Rupees i	30 June 2017 (Audited) n '000)
	Government securities	5.4	64,773	49,617
	Listed debt securities	5.5	261,963	273,892
	Unlisted debt securities	5.6	7,495	7,517
	Listed Equity securities	5.8	22,370	-
			356,599	331,026
5.2	Available for sale investments			
	Government securities	5.7	7,787	7,885
5.3	Loans and receivables			
	Term deposit receipts	5.9	230,000	150,000
			594,388	488,911

5.4 Government securities - market treasury bills

		Face value				As at September 30, 2017		Market	Market value	
Particulars	As at July 01, 2017	Purchased during the period	Sales during the period	Matured during the period	As at September 30, 2017	Carrying value	Market value	Appreciation/ (diminution)	value as a percentage of net assets	as a percentage of total investments
						(R	upees in		%	%
Treasury bills - 3 months	50,000	65,000	-	50,000	65,000	64,771	64,773	2	4.18	11
Total as at September 30, 2017	,					64,771	64,773	2	4.18	11.00
Total as at June 30, 2017						49,619	49,617	(2)	2.88	10.15
						No	ote	(Unau	idited)	(Audited)
								Septer	nber 30	June 30,
								20	17	2017
								(Rupees in	(000' ח
Listed debt securities -	term fi	nance c	ertificat	tes		5.8	5.1	36	61,734	373,663
Less: Provision at July 1										
Pace Pakistan Limited								(4	9,940)	(46,542)
Telecard Limited								(3	1,088)	(31,088)
Trust Investment Bank Li	imited -	III						(1	8,743)	(18,743)
								. (9	9,771)	(96,373)
Less: Provision charged	during t	he perio	d							
Pace Pakistan Limited										
- Reversal against carryir	•		d						-	6,586
- Charge against face val	lue rece	eivable							-	(9,984)
									-	(3,398)
								20	61,963	273,892

5.5

5.5.1 Listed debt securities - term finance certificates

Certificates have a face value of Rs 5,000 each unless stated otherwise

	Face value As at September 30, 2017					As a	t Septemb	er 30, 2017	Market	Market value
Name of investee company	As at July 01, 2017	Purchased during the period	during	Matured during the period	As at September 30, 2017	Carrying value	Market value	Appreciation/ (diminution)	value as a percentage of net assets	as a percentage of total investments
					•	(F	Rupees in	'000)———	%	%
Commercial banks Askari Bank Limited (23-12-11 issue)*** Bank Al Falah Limited (20-02-13 issue) Askari Bank Limited (30-09-14 issue) Habib Bank Limited (19-02-16 issue)*** Bank Al-Habib Limited (17-03-16 issue)	37 13,381 5,000 500 9,000		- - 100 -	-	37 13,381 5,000 400 9,000	37,472 68,691 25,468 40,076 45,669	68,393 25,303 39,584 45,355	943 (298) (165) (492) (314)	2.48 4.41 1.63 2.55 2.93	6.46 11.51 4.26 6.66 7.63
Chemical Ghani Gases Limited (03-02-17 issue)	480	-	-	-	480	44,440	44,913	473	2.90	7.56
Financial services Trust Investment Bank (04-07-08 issue) - Due but not received	-	-	-	-		18,743	18,743	-	-	-
Fixed line telecommunication Telecard Limited (27-05-05 issue) - Due but not received	-	-	-	-		31,088	31,088	-	-	-
Real Estate investment and services Pace Pakistan Limited (15-02-08 issue) - Due but not received	10,000	-	-	-	10,000	49,940	49,940	-	-	-
Total as at September 30, 2017	48,398	-	100	-		361,587	361,734	(326)	14.00	36.52
Total as at June 30, 2017	37,918	480	-	10,000	28,398	371,912	373,663	1,751	15.91	56.01

* Carrying value before provision - Provision details are specified in note 5.5
 ** Market value after provision - Provision details are specified in note 5.5
 *** These certificates have a face value of Rs. 1 million and Rs. 1 hundred thousand respectively.

5.6 Unlisted debt securities - term finance certificates

Certificates have a face value of Rs 5,000 each

			Face va	ue		As a	t Septemb	er 30, 2017	value as a percentage of net assets	
Name of investee company	As at July 01, 2017	Purchased during the period	Sales during the period	Matured during the period	As at September 30, 2017	Carrying value	Market value	Appreciation/ (diminution)		
		•		•		(F	Rupees in	'000)———	%	%
Bank Alfalah Limited - TFC4 (02-12-09) Floating	4,500	-	-	-	4,500	7,516	7,495	(21)	0.48	1.26
Total as at September 30, 2017	4,500	-	-	-	4,500	7,516	7,495	(21)	0.48	1.26
Total as at June 30, 2017	4,500	-	-	-	4,500	7,608	7,517	(91)	0.44	1.54

5.7 **Government securities - Pakistan investment bonds**

			Face va	ue		As a	t Septemb	er 30, 2017	of net assets	Market value
Particulars	As at July 01, 2017	Purchased during the period	Sales during the period	Matured during the period	As at September 30, 2017	Carrying value	Market value	Appreciation/ (diminution)		as a
						———(F	Rupees in	'000)———	%	%
Pakistan Investment Bond - 10 years	7,400	-	-	-	7,400	8,012	7,787	(225)	0.50	1.31
Total as at September 30, 2017						8,012	7,787	(225)	0.50	1.31
Total as at June 30, 2017						8,064	7,885	(179)	0.46	1.61

5.5.1 Listed debt securities - term finance certificates

Certificates have a face value of Rs 5,000 each unless stated otherwise

5.8 Shares of listed companies

All shares have a par value of Rs. 10 each except stated otherwise

Name of investee company	As at July 1, 2017	Purchased during the period	Bonus/ rights issue during the period	Sales during the period	As at September 30, 2017	Carrying Value as at September 30, 2017	Market value as at September 30, 2017	Appreciation / (Diminution) as at September 30, 2017	Market value as percentage of net assets	Market value as percentage of total investments	Par value as percentage of issued capital of the investee
Cable & Electrical Goods											
Pak Elektron		419,500	-	419,500							
Tpl Trakker Ltd		115.000		3,500	- 111,500	1,004	1,010	- 6	0.07	0.17	0.05
	-	115,000	-	3,500	111,500	1,004	1.010	6	0.07	0.17	0.05
Cement						1,004	1,010	0			
D.G. Khan Cement	-	90,500	-	90,500	-	-	-	-	-	-	-
Fauji Cement Co Ltd	-	3,000	-	3,000	-	-	-	-	-	-	-
,		- ,		- /		-	-	-	-	-	-
Commercial Banks											
Askari Bank Limited	-	12,500	-	12,500	-	-	-	-	-	-	-
Bank Al Falah Limited	-	504,500	-	1,000	503,500	21,160	21,360	200	1.4	3.6	0.03
Bank Of Punjab	-	80,000	-	80,000	-	-	-	-	-	-	-
Habib Bank Limited	-	1,500	-	1,500	-	-	-	-	-	-	-
National Bank Of Pakistan	-	4,000	-	4,000	-	-	-	-	-	-	-
United Bank Limited	-	11,500	-	11,500	-	-	-	-	-	-	-
						21,160	21,360	200	-	-	-
Engineering		00 500		00 500							
International Steels Ltd	-	33,500	-	33,500	-		-				-
Fertilizer							-	-	-	-	-
Engro Fertilizer Limited	-	24,500	-	24,500	_		-				_
Fatima Fertilizer Company	_	500	-	24,500	_	_	_	-		_	_
Fauji Fertilizer Bin Qasim Ltd	-	3,000	-	3,000	-	-	-	-	-	-	-
Fauji Fertilizer Company Ltd	-	7,500	-	7,500	-	-	-	-	-	-	-
i auji i orimzor oompany za		.,000		.,000		-	-	-	-	-	-
Food & Personal Care Products											
Engro Foods Limited	-	15,500	-	15,500	-	-	-	-	-	-	-
Treet Corporation	-	500	-	500	-	-	-	-	-	-	-
						-	-	-	-	-	-

Name of investee company	As at July 1, 2017	Purchased during the period	Bonus/ rights issue during the period	Sales during the period	As at September 30, 2017	Carrying Value as at September 30, 2017	Market value as at September 30, 2017	Appreciation / (Diminution) as at September 30, 2017	Market value as percentage of net assets	Market value as percentage of total investments	Par value as percentage of issued capital of the investee
(Number of shares)(Rupees in '000)											
Oil and Gas Marketing Companies Pakistan State Oil Company Limited	-	241,500	-	241,500	-	-	-	-	-	-	-
						-	-	-	-	-	-
Power Generation and Distribution Hub Power Company Limited K- Electric Limited (Par value	-	500	-	500	-	-	-	-	-	-	-
of Rs. 3.5 each)	-	10,000	-	10,000	-	-	-	-	-	-	-
- "						-	-	-	-	-	-
Refinery Attock Refinery Limited	-	275,000	-	275,000		-	-	-	-	-	
Technology and Communication Pakistan Telecommunication						-	-	-	-	-	-
Company Limited	-	500		500		-	-	-	-	-	-
TRG Pakistan Limited	-	55,000	-	55,000		-	-	-	-	-	
Textile Composite					-	-	-	-	-	-	-
Nishat Chunian Limited*	-	5,500	-	5,500			-	-	-	-	-
Nishat Mills Limited*	-	5,000		5,000		-	-	-	-	-	
						-	-	-	-	-	-
Total - September 30, 2017					-	22,164	22,370	206	-	-	-
Total - 30 June 2017						-	-	-	-	-	-

* These denote transactions with related parties.

Pakistan Income Fund

5.9	Loans and receivables	Note	(Unaudited) September 30 2017 (Rupees	(Audited) 30 June 2017 in '000)	
	Term Deposit Receipts - having original maturity of 3 months or less Term Deposit Receipts - having original maturity exceeding 3 months	5.9.1 5.9.1	150,000 80,000 230,000	- 150,000 150,000	

5.9.1 Term deposit receipts carry mark-up rates ranging from 6.5% to 6.6% per annum and maturities from December 27, 2017 to March 13, 2018.

6	PAYABLE TO MANAGEMENT COMPANY	Note	(Unaudited) September 30 2017 (Rupees	(Audited) 30 June 2017 in '000)
	Management fee payable	6.1	1,923	2,064
	Sindh sales tax payable on management fee	6.2	250	269
	Sales load payable		22	6
	Payable against allocated expenses	6.3	266	132
			2,461	2,471

- **6.1** The Management Company has charged remuneration of an amount not exceeding one and one-half of one percent (1.5%) per annum of the average daily Net Assets. The remuneration is paid to the Management Company on a monthly basis in arrears.
- 6.2 During the year, Sindh Sales Tax on management fee has been charged at 13% (June 2017: 13%).

6.3 In accordance with the provisions of the NBFC Regulations, 2008 (as amended vide S.R.O 1160(I) / 2015 dated November 25, 2015), the Management Company of the Fund is entitled to reimbursement of fees and expenses in relation to registrar services, accounting, operation and valuation services related to the Fund up to a maximum of 0.1% of the average annual net assets of the Scheme or actual, whichever is less. Accordingly, with effect from November 27, 2015 the Management Company has charged expenses at the rate of 0.1% per annum of the average annual net assets of the Fund being lower than actual expenses chargeable to the Fund for the year to date.

		Note	(Unaudited)	(Audited)
7	ACCRUED EXPENSES AND OTHER LIABILITIES		September 30	30 June
			2017	2017
			(Rupe	es in '000)
	Provision for Sindh Workers' Welfare Fund	7.1	3,231	2,836
	Legal and professional charges		74	59
	Withholding tax on capital gains		29	1,686
	Auditors' remuneration		156	375
	Brokerage		200	289
	Provision for Federal Excise Duty and related taxes on management fee	7.2	9,210	9,210
	Provision for Federal Excise Duty on sales load	7.2	239	239
	Sindh sales tax payable on allocated expenses		316	262
	Others		636	595
			14,091	15,551

7.1 The Finance Act, 2008 had introduced an amendment to the Workers' Welfare Fund Ordinance, 1971 (WWF Ordinance) as a result of which it was construed that all Collective Investment Schemes (CISs) / mutual funds whose income exceeded Rs 0.5 million in a tax year were brought within the scope of the WWF Ordinance, thus rendering them liable to pay contribution to WWF at the rate of two percent of their accounting or taxable income, whichever was higher. In light of this, the Mutual Funds Association of Pakistan (MUFAP) filed a constitutional petition in the Honourable Sindh High Court (SHC) challenging the applicability of WWF on CISs which is pending adjudication. Similar cases were disposed of by the Peshawar

and the Lahore High Courts in which these amendments were declared unlawful and unconstitutional. However, these decisions were challenged in the Supreme Court of Pakistan.

Subsequently, the Finance Act, 2015 introduced an amendment under which CISs / mutual funds have been excluded from the definition of "industrial establishment" subject to WWF under the WWF Ordinance. Consequently, mutual funds are not subject to this levy after the introduction of this amendment which is applicable from tax year 2016. Accordingly, no further provision in respect of WWF was made with effect from July 1, 2015.

On November 10, 2016 the Supreme Court of Pakistan (SCP) has passed a judgment declaring the amendments made in the Finance Acts 2006 and 2008 pertaining to WWF as illegal citing that WWF was not in the nature of tax and could, therefore, not have been introduced through money bills. Accordingly, the aforesaid amendments have been struck down by the SCP. The Federal Board of Revenue has filed a petition in the SCP against the said judgment, which is pending hearing. While the petitions filed by the CISs on the matter are still pending before the SHC, the Mutual Funds Association of Pakistan (MUFAP) (collectively on behalf of the asset management companies and their CISs) has taken legal and tax opinions on the impact of the SCP judgement on the CISs petition before the SHC. Both legal and tax advisors consulted were of the view that the judgment has removed the 'very basis on which the demands were raised against the CISs. Therefore, there was no longer any liability against the CISs under the WWF Ordinance and that all cases pending in the SHC or lower appellate forums will now be disposed of in light of the earlier judgement of the SCP.

Furthermore, as a consequence of the 18th amendment to the Constitution of Pakistan, in May 2015 the Sindh Workers' Welfare Fund Act, 2014 (SWWF Act) had been passed by the Government of Sindh as a result of which every industrial establishment located in the Province of Sindh, the total income of which in any accounting year is not less than Rs 0.50 million, is required to pay Sindh Workers' Welfare Fund (SWWF) in respect of that year a sum equal to two percent of such income. The matter was taken up by the MUFAP with the Sindh Revenue Board (SRB) collectively on behalf of various asset management companies and their CISs whereby it was contested that mutual funds should be excluded from the ambit of the SWWF Act as these were not industrial establishments but were pass through investment vehicles and did not employ workers. The SRB held that mutual funds were included in the definition of financial institutions as per the Financial Institution (Recovery of Finances) Ordinance, 2001 and were, hence, required to register and pay SWWF under the SWWF Act. Thereafter, MUFAP has taken up the matter with the Sindh Finance Ministry to have CISs / mutual funds excluded from the applicability of SWWF.

In view of the above developments regarding the applicability of Federal and Sindh WWF on Mutual Funds and considering the legal opinion obtained on these matters, MUFAP has recommended the following to all its members on January 12, 2017:

- the entire provision against the Federal WWF held by the CISs till June 30, 2015, to be reversed on January 12, 2017; and
- the provision in respect of Sindh WWF should be made on a prudent basis with effect from the date of enactment of the Sindh WWF Act, 2014 (i.e. starting from May 21, 2015)

Accordingly, on January 12, 2017 the provision for WWF was reversed and the provision for SWWF was made for the period from May 21, 2015 to January 12, 2017. Thereafter, the provision for SWWF is being made on a daily basis going forward.

The above decisions were communicated to the Securities and Exchange Commission of Pakistan (SECP) and the Pakistan Stock Exchange Limited on January 12, 2017. The SECP vide its letter dated February 1, 2017 had advised MUFAP that the adjustments relating to the above should be prospective and supported by adequate disclosures in the financial statements of the CISs / mutual funds. Accordingly, necessary adjustments in this respect were recorded in the books of the Funds on January 12, 2017.

Had the provision for SWWF not been recorded in the financial statements of the Fund, the net asset value of the Fund as at September 30, 2017 would have been higher by Re 0.1134 per unit.

7.2 The Finance Act, 2013 enlarged the scope of Federal Excise Duty (FED) on financial services to include Asset Management Companies (AMCs) with effect from June 13, 2013. As the asset management services rendered by the Management Company of the Fund are already subject to provincial sales tax on services levied by the Sindh Revenue Board, which is being charged to the Fund, the Management Company is of the view that further levy of FED was not justified.

On September 4, 2013, a constitutional petition was filed in the Honourable Sindh High Court (SHC) jointly by various asset management companies, together with their representative Collective Investment Schemes through their trustee, challenging the levy of FED.

During the period ended, the SHC passed an order whereby all notices, proceedings taken or pending, orders made, duty recovered or actions taken under the Federal Excise Act, 2005 in respect of the rendering or providing of services (to the extent as challenged in any relevant petition) were set aside. In response to this, the Deputy Commissioner Inland Revenue has filed a Civil Petition for leave to appeal in the Supreme Court of Pakistan. Thereafter, during the pendency of the present civil petition, the Supreme Court has suspended the operation of the impugned judgment of the SHC. The matter is still pending adjudication.

With effect from July 1, 2016, FED on services provided or rendered by non-banking financial institutions dealing in services which are subject to provincial sales tax has been withdrawn by the Finance Act, 2016.

In view of the above, the Fund has discontinued making further provision in respect of FED on remuneration of the Management Company with effect from July 1, 2016. However, as a matter of abundant caution the provision for FED made till June 30, 2016 amounting to Rs 9.449 million (2016: Rs 9.449 million) is being retained in the financial statements of the Fund as the matter is pending before the Supreme Court of Pakistan. Had the provision for FED not been recorded in the financial statements of the Fund, the net asset value of the Fund as at September 30, 2017 would have been higher by Re 0.3317 per unit (June 30, 2017: Re 0.2950 per unit)

8 CONTINGENCIES AND COMMITMENTS

There were no contingencies and commitments as at 30 September 2017 and June 30, 2017 except as disclosed below.

8.1	Commitments	(Unaudited) September 30, 2017 (Rupees	(Audited) June 30, 2017 in '000)
	Margin Trading System (MTS) transactions entered into by the Fund in respect of which the purchase transactions not settled as at period end	29,952	
	Future sale transactions of equity securities entered into by the Company in respect of which the sale transactions have not been settled as at September 30, 2017	22,163	-
	Margin Trading System (MTS) transactions entered into by the Fund in respect of which the sale transactions not settled as at period end	40,121	2,275

9 TOTAL EXPENSE RATIO

The Total Expense Ratio (TER) of the Fund as at September 30, 2017 is 1.94% which includes 0.10% representing government levies on the Fund such as sales taxes, annual fee payable to the SECP, etc. This ratio is within the maximum limit of 2% prescribed under the NBFC Regulations for a collective investment scheme categorised as an income fund.

10 TAXATION

The Fund is exempt from taxation under clause 99 of the Part I of the 2nd Schedule of the Income Tax Ordinance, 2001, subject to the condition that not less than 90% of its accounting income for the year as reduced by capital gains whether realised or unrealised is distributed amongst the unit holders, provided that for the purpose of determining distribution of not less than 90% of its accounting income for the year, the income distributed through bonus units shall not be taken into account. Furthermore, as per Regulation 63 of the Non-Banking Finance Companies and Notified Entities Regulations, 2008, the Fund is required to distribute 90% of the net accounting income other than capital gains to the unit holders.

The Fund is also exempt from the provisions of section 113 (minimum tax) under clause 11A of Part IV of the Second Schedule to the Income Tax Ordinance, 2001. The management intends to distribute at least 90% of the income earned during the year by the Fund to the unit holders. Accordingly, no provision has been made in this condensed interim financial statement.

11 EARNING PER UNIT

Earnings per unit (EPU) has not been disclosed as in the opinion of the management the determination of cumulative weighted average number of outstanding units for calculating earnings per unit is not practicable.

12 TRANSACTIONS WITH CONNECTED PERSONS / RELATED PARTIES

Connected persons / related parties include the Management Company, its parent and the related subsidiaries of the parent, associated companies / undertakings of the Management Company, its parents and the related subsidiaries, other funds managed by the Management Company, post employment benefit funds of the Management Company, employment funds of the parent, subsidiaries and its associated undertakings. It also includes the Central Depository Company of Pakistan Limited being the Trustee of the Fund, the directors and officers of the Management Company and any person or Company beneficially owning directly or indirectly 10% or more of the units in issue / net assets of the Fund.

Transactions with connected persons / related parties are in the normal course of business, at contracted rates and terms determined in accordance with the market rates.

Remuneration of the Management Company and the Trustee is determined in accordance with the provisions of the NBFC Regulations and the Trust Deed.

12.1 Details of transactions with the connected persons / related parties during the period are as follows:

12 Unit Holder's Fund

	As At July 01, 2017	Issued For Cash	Bonus	Redeemed	As At September 30, 2017	As At July 01, 2017	Issued For Cash	Bonus	Redeemed	As At September 30, 2017
Associated Companies Adamjee Life Assurance Company L Employees Gratuity Fund	-imited - 21,338	-	-	-	21,338	1,162	-	-	-	1,161
Mandate Under Discretionary - Portfolio Services	539	185,573	-	70,552	115,560	29	10,000	-	3,802	6,286
Key management personnel	99,181	902	-	99,181	902	5,401	49	-	5,384	49

	As At July 01, 2017	Issued For Cash	Bonus	Redeemed	As At September 30, 2017	As At July 01, 2017	Issued For Cash	Bonus	Redeemed	As At September 30, 2017
Key management personnel	1,080	7,359	-	-	8,439	58	399	-	-	457

	September 30, 2017	September 30, 2016
	(Rupees	in '000)
MCB-Arif Habib Savings and Investments Limited Remuneration of the Management Company		
(including indirect taxes)	7,054	4,537
Allocated expenses (including indirect taxes)	470	303
Central Depository Company of Pakistan Limited Remuneration of the trustee (including indirect taxes) CDC settlement charges	642 175	499 2
MCB Bank Limited Profit on bank deposits Bank charges	9 5	71 1
Next Capital Limited Brokerage expense*	-	33

Arif Habib Limited

Brokerage expense*

* The amount disclosed represents the amount of brokerage paid to connected persons and not the purchase or sale value of securities transacted through them. The purchase or sale value has not been treated as transactions with connected persons as the ultimate counter parties are not connected persons.

Pakistan Income Fund	0

05

q

10.0		September 30 2017		June 30, 2017
12.2	Balance outstanding as at the period end	(Rupees in '000)		
	MCB-Arif Habib Savings and Investments Limited			
	Remuneration payable to the Management Company	1,923		2,064
	Sales tax payable on remuneration of the Management Company	250		269
	Sales load payable	22		6
	Payable against allocated expenses	266		132
	Central Depository Company of Pakistan Limited			
	Remuneration payable to the Trustee	180		185
	Sales tax payable on trustee fee	23		24
	Security deposits	200		200
	MCB Bank Limited			
	Bank deposits	4,062		28,632
	Profit receivable	4		1

* The amount disclosed represents the amount of brokerage paid to connected persons and not the purchase or sale value of securities transacted through them. The purchase or sale value has not been treated as transactions with connected persons as the ultimate counter parties are not connected persons.

** Current period figures have not been presented since the persons / entities are no longer related parties of the Fund.

13 DATE OF AUTHORIZATION FOR ISSUE

13.1 This condensed interim financial information was authorized for issue on 20th October 2017 by the Board of Directors of the Management Company.

14 GENERAL

- **14.1** Figures have been rounded off to the nearest thousand rupees.
- **14.2** Corresponding figures have been rearranged and reclassified, wherever necessary, for the purpose of better presentation. No significant reclassifications have been made during the current period.

For MCB-Arif Habib Savings and Investments Limited (Management Company)

() ·

Director

Chief Executive Officer

Chief Financial Officer

Pakistan Income Fund

MCB-Arif Habib Savings and Investments Limited Head Office: 24th Floor, Centrepoint, Off Shaheed-e-Millat Expressway, Near K.P.T. Interchange, Karachi-74900 UAN: (+92-21) 11-11-62224 (11-11-MCB-AH), 111-468-378 (111-INVEST), Fax: (+92-21) 35316080, 35316081, URL: www.mcbah.com, Email: info@mcbah.com